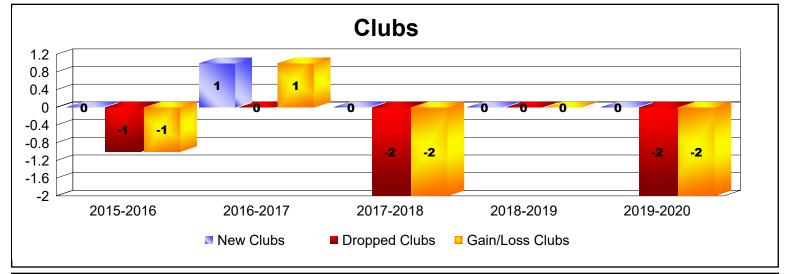
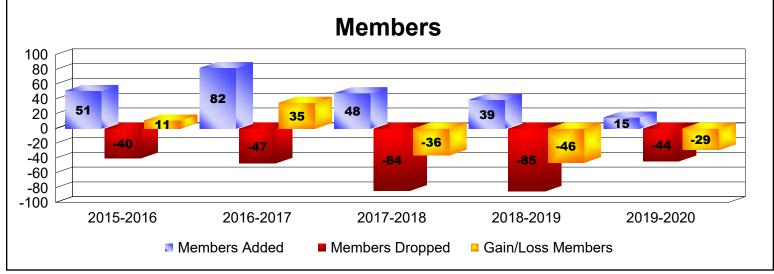
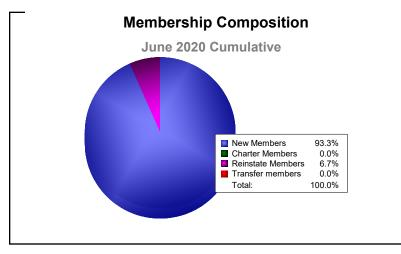
District 39 E

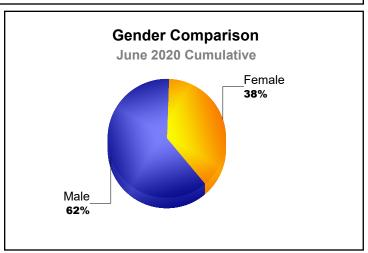
As of June 2020 Cumulative

Year	New Clubs	Dropped Clubs	Gain/ Loss Clubs	New Members	Charter Members	Reinstate Members	Transfer Members	Total Member Added	Total Members Dropped	Gain/ Loss Members
2015-2016	0	-1	-1	48	0	2	1	51	-40	11
2016-2017	1	0	1	56	23	2	1	82	-47	35
2017-2018	0	-2	-2	44	0	2	2	48	-84	-36
2018-2019	0	0	0	30	0	8	1	39	-85	-46
2019-2020	0	-2	-2	14	0	1	0	15	-44	-29
Average	0	-1	-1	38	5	3	1	47	-60	-13









MBR0065 Page 1 of 1 7/7/2020 3:47:33AM